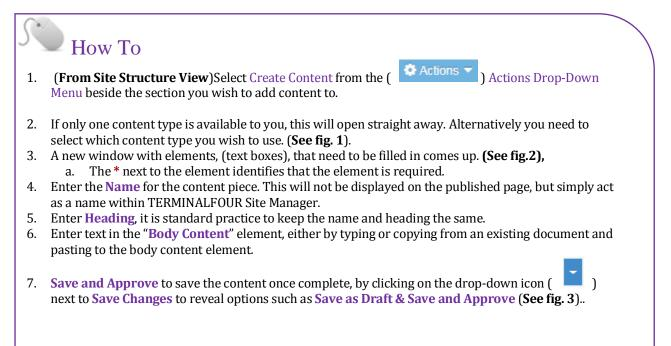
Page Content

This is the template used for loading general content to a page, and it is the most used content template in the Rhodes University TerminalFour.



To add general content is added to a page/section.

Below is a step-by-step process of how you will go about adding content using page content.



Choose content type

Display 10 v records	
Content type *	Content description \$
Carousel - Content Carousel - 4 images for the centre content	Carousel - 4 images for the centre content
Carousel - Content Images Only Carousel - 5 images for the centre content with no overlay	Carousel - 5 images for the centre content with no overlay
Page content Page content for responsive designs	Page content for responsive designs
Press Release Add a Press Release	Add a Press Release
RD Aside Page Content page content for V4 aside	page content for V4 aside
RD Aside Videos Vimeo v4	
RD Aside Videos Youtube v4	
RD Drawer Links v4	
RD Gateway Links v4	
RD Gateway Main	

Figure 1: Choosing the Page Content template

Name *			Termin	IFour Training													
	Heading *			Termin	alFour Training Dec	imentation											
			Body Content '	Edit	Insert - Vie	v 🕶 Fori	nat •	Table •									
				The wa	B I Stractices					12 - 3				8			
				Compri Create	can the page until the ss images before you scannable pages b highlighted keywords builded lists one idea per paragray niverted gryramid skyl an text (short parag diet to the goods b is a user-driven m Focus on the user, keep content short like "welcome to this	y find inform upload them using: igs (rather t h (start with i raphs, short idium. Peopl ot on yourse and to the p	to the we to the we an "clever he concluse rentences, t want to 4 f. Users a	vant to I b, large r° ones) sion) , short v complet re self-a	heir sear images iords) ie a tasi bsorbed	take longer take longer k, and do it and task-fo	they reac to downloi guickly, If cused, Ma	s. ad. Large d a website ke sure the	lownloads a is difficult to by can comp	o navigat	obile data friendly. e or read, they'll le r task, quickly and	ave. easily,	

Figure 2: Page content with the element populated

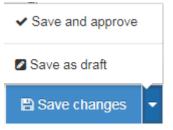


Figure 3: The pop-up showing options to save the content

The Page Content template consists of three (3) elements.

- > **Name**: An element used within **TERMINAL**FOUR Site Manager to identify the content. Ideally, this should be the same as the heading, for ease of identifying the content.
- > Heading: This the main heading that will appear on the page, before the body content.
- > **Body Content:** This content will make up the body of your page. All the information you want to display on that page, including images and links.

The text entered in the template above will look like this:

Rhodes > Introducing Rhodes	
Vice-Chancellor's Welcome	HEADING
Welcome to Rhodes University, a 113-year old institution (in 2017), with a well established to Located in Grahamstown in the Eastern Cape province of South Africa, Rhodes is a small u graduation rates in South Africa, outstanding postgraduate success rates, and the best res Rhodes attracts and of academic provision, and to the commitment of Rhodes staff to stur	niversity which enjoys the distinction of having among the best undergraduate pass and earch output per academic staff member. This is testimony to the quality of students that
supervision. The University takes pride in its motto, Where Leaders Learn, and producing graduates whe compassionate citizens who can contribute to economic and social development and an e Education at Rhodes is a partnership between students, academics, administrators and su natural and social worlds. Research, teaching and community engagement seek to be alive contexts. Rhodes strives to be a vibrant and innovative knowledge institution that forms professiona	and postgraduate degrees in the faculties of Humanities, Science, Commerce, Pharmacy, a African universities, Rhodes students are guaranteed easy access to academics and close orac knowledgeable intellectuals, skilled professionals, and critical, caring and quitable, just and democratic society. pport staff of mutual commitment to the pursuit of knowledge and understanding of our to the social and economic challenges of the local, national, African and international ls, thinkers and actors. Research seeks to extend the frontiers of knowledge and to also
develop and share expertise and contribute to social development.	ortant role in overall student development, including developing leadership skills.
At Rhodes the partnership between students, academics and other staff extends to the go representative bodies of undergraduates and postgraduates students participate in the Co Apart from enabling students to shape the nature and direction of Rhodes, these structure Rhodes University looks to the future with confidence, secure that as indawo yolwazi (a pla	uncil, Senate and other decision and policy-making committees of the University. s provide students invaluable opportunities to develop leadership skills.
community engagement it produces outstanding graduates that are sought after and make I invite you to explore our website and discover what makes Rhodes University such an attu- meaningful higher education experience. Dr Sizwe Mabizela Vice-Chancellor	es a vital contribution to human and social development.
Last Modified :Wed, 08 Mar 2017 10:27:57 SAST	-Date the content was last modified

Figure 4: Front end view of the page content

-This is automatically generated

Aside Page Content

Objective - Aside

- > To display related or secondary content(including newsletters), social media and Upcoming Events
- > This content would normally show below the news
- > The Aside cascades down on all other subsection that do not have their own aside section



Figure 5: Adding content to the aside section

Choose content type

Display 10 v records							
Content type *	Content description \$						
Aside Page Content page content for V4 aside	page content for V4 aside						
Carousel - Content Carousel - 4 images for the centre content	Carousel - 4 images for the centre content						
Carousel - Content Images Only Carousel - 5 images for the centre content with no overlay	Carousel - 5 images for the centre content with no overlay						
Page content Page content for responsive designs	Page content for responsive designs						
Press Release Add a Press Release	Add a Press Release						
RD Aside Videos Vimeo v4							
RD Aside Videos Youtube v4							
RD Drawer Links v4							
RD Gateway Links v4							
RD Gateway Main							

Figure 6: Selecting the Aside Page content template

• Objective- Aside Page Content

This template is for adding content on the "Aside" section of the website.

This is the same as the Page Content, but with two (2) elements instead of 3, where the "**name**" becomes the heading:

Name *

Body *

Figure 7: The elements of the Aside Page Content

On the page, the content will look like this:

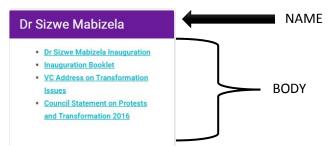


Figure 8: Front end view of the Aside Page content